BETWEEN SYNTAX AND SEMANTICS OF RESOURCE ORIENTED LOGIC FOR IDS BEHAVIOR DESCRIPTION

Ján Perháč, Daniel Mihályi, Valerie Novitzká

Department of Computers and Informatics Faculty of Electrical Engineering and Informatics Technical University of Košice Košice, Slovakia Jan.Perhac@tuke.sk, Daniel.Mihalyi@tuke.sk, Valerie.Novitzka@tuke.sk

Abstract. Linear logic appears as a suitable logical system for description of dynamic properties of various network activities in computer science. It disposes with new connectives which create new opportunities to describe properties of real network processes, e.g. parallelism, causality and commutativity of duality between processes. We extend this logic with Aristotelian modalities and we formulate their appropriate model. In our contribution we show how a real network attack can be formalized in this logical system as a polarized game.

Keywords: intrusion detection system, linear logic, Kripke's semantics, ludics

1. Introduction

Nowadays, a computer network security is a very important aspect of any worldwide organization. Every day the attackers create new malicious software or types of attacks, so people need to protect their systems against them. Traditionally, as a protection against malicious software the anti-virus software is used. But how to protect network against network attacks? Every computer network has to be protected by administrator's settings configured manually, another way is to do it automatically with the implementation of the network Intrusion Detection System (IDS) [1, 2].

In our experimental lab we use the open source network tool Snort. The Snort is a type of IDS [3], where intrusion detection is based on known algorithms and attack pattern, i.e. signatures.

Our approach related to formal description of network security leads to the idea how intrusion detection system behavior can be specified through resource oriented logical system's formula [4, 5]. We model this behavior by coalgebras where IDS is modelled as a coalgebra for an appropriate polynomial endofunctor defined in the abstract frame of category theory [6]. In [5, 7] is presented linear logic [8-10] extended with epistemic modalities - epistemic linear logic for formal description how objective knowledge and rational belief can be formulated in resource-oriented formula in Kripke's model of possible worlds through extensional satisfaction relation.

The proposed resource oriented logical system here is Modal Linear Logic (MLL) for a formal description of IDS behavior which consists of three fundamental building blocks: the language, semantics and proof system. The language introduced in [4, 5] is based on symbols of language, its syntax and properties. We differentiate a proof system to linear Gentzen's calculus, which we define in [5], and time-spatial Gentzen's calculus.

In this paper we extend our approach by formulating the Kripke's semantics for the proposed logical system (MLL) through intensional satisfaction relation and then we apply logical time and space from Girard's theory of ludics [11]. The whole process of the catching network intrusion by IDS we specify by behavioral resource oriented logical formula. In terms of ludics theory, we can consider this formula as a game, modeled by a polarized tree where resources, i.e. logical time and space, mutually alternate with respect to ordering relation defined between loci.

Firstly, we introduce the syntax, model and deduction system of resource-oriented logic with modalities for real network intrusions description. We divide the deduction system into two categories: linear proof system and time spatial proof system. Both systems are in the Gentzen's style double side sequent forms. Finally, we demonstrate a real network intrusion example as a polarized game placed in logical time incrementation as sequential execution of clusters. Based on computer architecture, i.e. the number of CPU's cores, we get a guideline for parallelization of the actions in the given cluster. A cluster serves as an effective tool for manipulation with CPU's cores. Ludics addresses composed from biases abstract memory addresses of a computer where IDS is implemented. It helps us to precisely model what exactly happened in the given network segment and where it is in the IDS's computer memory.

2. Modal linear logic

In this section we firstly introduce basic notions of linear logic and modal operators of Aristotle's modal logic. Then we introduce modal linear logic which appears to be well suited to express the possibility/necessity dynamic of particular network intrusions.

Linear logic was originally introduced as a resource-oriented logic with a stronger expressive power [8] than propositional logic based on the Tarski's semantical tradition, thanks to introduction of the new connectives. Compared to that, a modal logic with its pleonasmic approach of dealing with formulae [12], is the logic of possibility and necessity. In our approach we categorize linear logic connectives [4, 13, 14] together with modal operators as shown in Figure 1. There are few points of view:

- Multiplicative (intensional) fragment in the sense of Heyting's semantical tradition depicted in the left vertical ellipse and additive (extensional) fragment in Tarski's semantical tradition shown in the right vertical one.
- Positive fragment (diagonal ellipse from the top left corner to the bottom right one) and negative fragment (diagonal ellipse from the top right corner to the bottom left one) we understand in sense of polarization of the connectives. Here we assign polarity to modal operators based on duality of original exponentials: positive connectives in algebraic style and negative in the logical one.
- In the horizontal ellipses is the type depicted manipulation fragment, the top one shows the product (constructor ⊗ together with projection selector &) and the bottom one shows the coproduct (deconstructor ⊕ together with coprojection integrator ℘) of any two linear types.

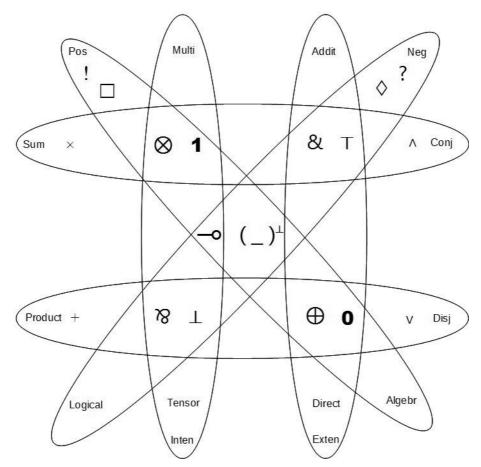


Fig. 1. Fragmentation of linear logic connectives

2.1. Language of MLL

For our approach of a formal description of the IDS, we choose a way of creating a new logical system which will suit our needs in three steps:

- 1. the language;
- 2. the semantics and
- 3. the proof system.

The language of modal linear logic for IDS is composed from the multiplicative fragment of linear logic and modal logic (Fig. 1). In [5], we already introduced its symbols and its syntax, then we define De Morgan's laws for each element of the syntactical production rule (1) defined below.

1. Symbols of the MLL are:

- elementary formulae: a_n , where $n \in \mathbb{N}$;
- connectives:
 - i. unary: $(_)^{\perp}$, \Box , \diamondsuit and
 - ii. binary: \otimes , \wp , -0.
- constants: 1, ⊥ also called neutral elements for connectives ⊗, ℘ respectively;
- formulae of MLL: φ, ψ, ϑ ...;
- auxiliary symbols: brackets (,).
- 2. Syntax of the MLL is defined by the production rule in the Backus-Naur form as follows:

$$\varphi ::= a_n |\mathbf{1}| \perp |\varphi \otimes \psi |\varphi \otimes \psi |\varphi \longrightarrow \psi |\varphi^{\perp}| \Box \varphi |\Diamond \varphi \qquad (1)$$

by which all formulae of the MLL can be constructed. The set of all formulae of the MLL we denote as *MLLForm*.

Properties of the mentioned connectives are:

- (Causal) linear implication : φ —o ψ, expresses the fact that action φ is the cause of (re)action ψ and after performing the implication, a resource φ becomes consumed, i.e. φ[⊥].
- Multiplicative conjunction \otimes has neutral element **1**. Formula $\varphi \otimes \psi$ expresses parallelism property, i.e. performing of the both actions at the same time.
- Multiplicative disjunction \wp has neutral element \bot and it is dual connective to the connective \otimes . Formula $\varphi \, \wp \, \psi$ expresses dependence between two actions. The linear formula $\varphi \, \wp \, \psi$ means that if the action φ will be not performed, then the action ψ will be and vice versa. In other words, it expresses commutativity of duality between action and reaction.
- Linear negation is, according to the author of linear logic [8], the most important connective of linear logic (shown in the middle of Fig. 1). It is involutive (i.e. (φ[⊥])[⊥] ≡ φ) and expresses duality property as depicted in Table 1:

action φ reaction φ^{\perp} available resourceconsumed resourceinputoutput

Duality property of the linear negation

- Unary connectives $\Box \varphi$, $\Diamond \varphi$ are called modalities [12], where $\Box \varphi$ expresses necessity action (it could be read as: it is necessary that φ) and $\Diamond \varphi$ expresses es possibility action (it could be read as: it is possible that φ).
- 3. In the last step, we define characteristic properties of the connectives considering De Morgan's laws in the Table 2.

MLL De Morgan's laws

Table 2

1⊥	≡	T	(dm1)
\bot^{\bot}	Ш	1	(dm2)
$(\varphi^{\perp})^{\perp}$	≡	φ	(dm3)
$(\varphi \otimes \psi)^{\perp}$	≡	$arphi^\perp$ $\wp \; \psi^\perp$	(dm4)
$(\varphi \wp \psi)^{\perp}$	≡	$\varphi^\perp \otimes \psi^\perp$	(dm5)
$\varphi - \psi$	≡	$\varphi^{\perp}\otimes\psi$	(dm6)
$(\diamondsuit \varphi)^{\perp}$	Ш	$\Box(\varphi)^{\perp}$	(dm7)
$(\Box \varphi)^{\perp}$	III	$\Diamond(\varphi)^{\perp}$	(dm8)

2.2. Semantics of MLL

For the definition of modal linear logic semantics, we formulate the Kripke's interpretation of possible worlds semantics, based on Kurz's approach [12], because it is suitable for expressing the semantics of logic, which deals with the intension of formulae based on Heyting's semantical tradition.

Definition 1.

Kripke's model **M** is ordered quadruple $\mathbf{M} = (W, \leq \mathbf{k}, \mathbf{k})$, where:

- *W* is non-empty set of possible worlds: $W = \{x_1, x_2, ..., x_n \mid n \in \mathbb{N}\};$
- \leq is a binary accessibility relation between worlds: $\leq \subseteq W \times W$;
- \vDash_i is intensional satisfaction relation: $\vDash_i : W \times MLLForm \rightarrow \{1, \bot\}$, where $\vDash_i (x_j, a), j \in \mathbb{N}$ assigns to the elementary formula *a* in world x_j , a value from set: $\{1, \bot\}$, where 1 means sense and \bot is nonsense and
- x is designated world $x \in W$.

Based on Definition 1 we construct Kripke's model of modal linear logic for IDS as follows:

$M, x \vDash_i a$	iff	$\vDash_i (x, a) = 1$
$M, x \vDash_i 1$	iff	$\vDash_i (x, 1) = 1$
$M, x \vDash_i \bot$	iff	$\vDash_i (x, \bot) = \bot$
$\boldsymbol{M}, x \vDash_{i} \varphi^{\perp}$	iff	$\boldsymbol{M}, x \not\models_i \varphi$
$M, x \vDash_i \varphi \otimes \psi$	iff	$\boldsymbol{M}, x \vDash_i \varphi$ and at the same time
		M , $x \vDash_i \psi$
$\boldsymbol{M}, x \vDash_{i} \varphi_{\mathscr{D}} \psi$	iff	$\boldsymbol{M}, \boldsymbol{X} \vDash_{i} \varphi \text{ xor } \boldsymbol{M}, \boldsymbol{X} \vDash_{i} \psi$
$\boldsymbol{M}, x \vDash_{i} \varphi - \phi \psi$	iff	$(\forall x_n) x \leq x_n \text{ if } \boldsymbol{M}, x_n \vDash_i \varphi$
		then
		\pmb{M} , $x_n \vDash \psi$
$M, x \vDash_i \Box \varphi$	iff	$(\forall x_n) x \leq x_n : \boldsymbol{M}, x_n \vDash_i \varphi$
$M, x \vDash_i \Diamond \varphi$	iff	$(\exists x_n) x \leq x_n : \boldsymbol{M}, x_n \vDash_i \varphi$

Notation $M, x \vDash_i \varphi$ can be read as "modal linear formula φ has sense in world x, in model $M = (W, \le, \vDash_i, x)$ ".

2.3. Deduction system of MLL

In this section we firstly introduce a linear proof system for our logic and then we apply the Girard's ludics theory of time-spatial calculus.

1) Linear proof system:

In our final step of creation of the MLL, we have to define the proof system. For that, we have analyzed current options and we have chosen the Double-side Gentzen's Sequent Calculus (DSGSC).

Deduction rules for MLL have following form:

$$\underbrace{\Gamma}_{\varphi_1,\ldots,\varphi_n} \vdash \underbrace{\Delta}_{\psi_1,\ldots,\psi_m}$$

where Γ, Δ are finite sets of formulæ. Meaning of $\Gamma \vdash \Delta$ is:

$$\varphi_1 \otimes \dots \otimes \varphi_n \vdash \psi_1 \wp \dots \wp \psi_m \tag{2}$$

and it could be read as "multiplicative disjunction of formulae in the sequent's succedent (i.e. right side) is provable from multiplicative conjunction of formulae in the sequent's antecedent (i.e. left side)".

Deduction rules of the DSGSC of MLL are:

• Identity and Cut rules:

$$\frac{\Gamma \vdash \varphi \quad \Delta, \varphi \vdash \psi}{\Gamma, \Delta \vdash \psi} (cut)$$

• Structural rules:

$$\frac{\Gamma, \varphi, \psi \vdash \Delta}{\Gamma, \psi, \varphi \vdash \Delta} {}^{(ex_l)} \qquad \qquad \frac{\Gamma \vdash \varphi, \psi, \Delta}{\Gamma \vdash \psi, \varphi, \Delta} {}^{(ex_r)}$$

• Logical rules:

$\frac{\Gamma \vdash \Delta}{\Gamma, 1 \vdash \Delta}^{(1_l)}$	$\overline{\vdash 1}^{(1_r)}$
$\overline{\perp}$	$\Gamma\vdash\!$
$\frac{\Gamma, \varphi, \psi \vdash \Delta}{\Gamma, \varphi \otimes \psi \vdash \Delta} (\otimes_{l})$	$\frac{\Gamma\vdash\varphi,\Delta\Phi\vdash\psi,\Sigma}{\Gamma,\Phi\vdash\varphi\otimes\psi,\Delta,\Sigma}(\otimes_r)$
$\frac{\Gamma \vdash \varphi, \Delta \Phi, \psi \vdash \Sigma}{\Gamma, \Phi, \varphi \multimap \psi \vdash \Delta, \Sigma} (\multimap_{t})$	$\frac{\Gamma, \varphi \vdash \psi, \Delta}{\Gamma \vdash \varphi \multimap \psi, \Delta} (\multimap_r)$
$\frac{\Gamma, \varphi \vdash \Delta}{\Gamma, \Phi, \varphi \mathfrak{V} \psi \vdash \Delta, \Sigma} (\mathfrak{F}_l)$	$\frac{\Gamma\vdash\varphi,\psi,\Delta}{\Gamma\vdash\varphi\mathfrak{V}\psi,\Delta}(\mathfrak{V}_r)$
$\frac{\Gamma\vdash\varphi,\Delta}{\Gamma,\varphi^{\bot}\vdash\Delta}(()_{t}^{\bot})$	$\frac{\Gamma, \varphi \vdash \Delta}{\Gamma \vdash \Delta, \varphi^{\perp}}(()_{r}^{\perp})$

• Modal rules:

$$\begin{array}{ll} \frac{\Gamma \vdash \varphi, \Delta}{\Gamma \vdash \Box \varphi, \Delta}(\Box_r) & \qquad \qquad \frac{\Gamma, \varphi \vdash \Delta}{\Gamma, \Box \varphi \vdash \Delta}(\Box_l) \\ \\ \frac{\Gamma \vdash \varphi, \Delta}{\Gamma \vdash \Diamond \varphi, \Delta}(\diamond_r) & \qquad \qquad \frac{\Gamma, \varphi \vdash \Delta}{\Gamma, \Diamond \varphi \vdash \Delta}(\diamond_l) \end{array} \end{array}$$

The proof of the formula is a tree and the root is the sequent where the given formula is placed. Every node (as a proof instance) of the proof tree is created by the application of an appropriate rule until every leaf becomes an axiom. The rule consists of the assumption(s) (except for axiom which has no assumption) placed above the line and conclusion placed under the line. If all these conditions are fulfilled, then a proof is constructed properly and the formula is proved.

2) Time spatial proof system:

Objects of linear logic are constructed, so all logical information in the formulae is erased, only their locations (addresses) are preserved in the peculiar locative structure that we call design. This structure is in the form of a time-spatial sequent system which is well-known as pitchfork calculus [11] that uses double sided sequents written in Gentzen's style. A pitchfork is the expression of the form

$$\{\xi\} \vdash \Lambda \tag{3}$$

where $\{\xi\}$ is a singleton containing one locus, i.e. address called "handle of the pitchfork", Λ is a finite set of loci that we call "tines of the pitchfork" and $\{\xi\} \cup \Lambda$. A pitchfork is positive if it has no handle and negative if a handle is present. A design is a proof tree constructed of pitchforks where the last pitchfork is called the base. There are three rules used in building design:

$$+ \Lambda, \xi \quad \stackrel{(\mathbf{I})}{\vdash} \quad \frac{\dots \xi * i \dots \vdash \Lambda_i \dots}{\vdash \Lambda, \xi} \quad (-, \xi \vdash \mathbb{N}) \quad \frac{\dots \vdash \Lambda_i, \xi * i, \dots}{\xi \vdash \Lambda} \quad (+, \vdash, \xi, \mathbb{I})$$

where $(+, \vdash \xi, I)$ is positive rule containing the ramification *I* as a set of biases *i*. $(-, \xi \vdash N)$ is negative rule that consists from directory *N* as a set of ramifications *I*, and (\mathscr{I}) is daemon as axiom.

Next we define ordering relation \sqsubseteq between loci. Two loci can be w.r.t. this relation

1. comparable, i.e. they are ordered and their relation is temporal or

2. incomparable i.e. they are pairwise disjoint and their relation is spatial.

In our approach the temporal relation between the loci expresses the timeline of sequential execution of particular clusters and spatial relation between the loci shows where part of the intrusion is placed in a computer memory.

3. Motivation example

For catching network intrusions in real world, we have created the laboratory environment where we have decided to use real network devices instead of the virtualization of them.

In our case for demonstration, we have simulated a so-called "man-in-themiddle" network attack (Address Resolution Protocol) ARP Spoofing attack in the lab. The principle of such an attack and the network topology of our experimental conditions are shown in Figure 2.

In [5], we have formally described the behavior of the IDS Snort during ARP Spoofing attack as resource-oriented formula MLL

$$\left(\left((P \otimes Ia_1) - \circ \diamond At\right) \otimes \left((A_1 \otimes A_2) \otimes Ia_2\right)\right) - \circ \Box At$$
(4)

where:

- *P* denotes vertical scanning of the Victim's host ports;
- *Ia*₁ is activity of IDS at Attacker's vertical scanning of the Victim's host ports by creating a log about a potential attack;

- A₁ means a bypass of the communication through the Attacker's PC2 from Victim's PC1 to the ROUTER;
- A₂ means a bypass of the communication through the Attacker's PC2 from the ROUTER to the Victim's PC1;
- Ia_2 is activity of IDS at transferring communication between the Victim's PC1 and the ROUTER by creating an appropriate log about the attack and
- At as attack.

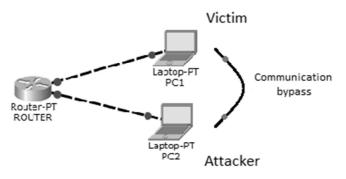


Fig. 2. Network topology and a principle of ARP spoof attack

Then we have shown its proof in linear sequent calculus as follows:

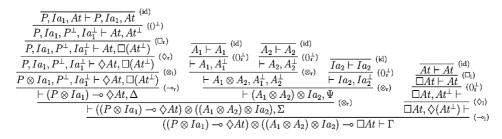


Fig. 3. Proof tree of (4) in linear sequent calculus

where:

 $\begin{array}{rcl} \Gamma &=& \{P^{\perp}, Ia_{1}^{\perp}, \Box(At^{\perp}), A_{1}^{\perp}, A_{2}^{\perp}, Ia_{2}^{\perp}, \diamondsuit(At^{\perp})\};\\ \Sigma &=& \{P^{\perp}, Ia_{1}^{\perp}, \Box(At^{\perp}), A_{1}^{\perp}, A_{2}^{\perp}, Ia_{2}^{\perp}\};\\ \Delta &=& \{P^{\perp}, Ia_{1}^{\perp}, \Box(At^{\perp})\} \ and\\ \Psi &=& \{A_{1}^{\perp}, A_{2}^{\perp}, Ia_{2}^{\perp}\}. \end{array}$

Fig. 4. Contexts used in Figure 3

The proof tree in the linear proof system depicted in Figure 3 is constructed from the root (behavioral formula) to the leaves, which are identities. Every deduction step is realized by use of an appropriate structural/logical/modal rule of the linear Gentzen's calculus mentioned above. The whole proof tree represents the

dynamic process of incoming ARP Spoofing network intrusion and IDS's reaction to it.

Using the time-spatial proof system in Gentzen's style [10, 11], we can depict locative structure (i.e. Designs) of treated ARP Spoofing intrusion as a polarized Böhm tree. We construct it in few steps, where first of all, we applied De Morgan's laws introduced in Table 2 to translate the original formula (4) from the attacker point of view to a new orthogonal formula that expresses this attack from the network environment point of view as follows:

	$(((P \otimes Ia_1) \multimap \Diamond At) \otimes ((A_1 \otimes A_2) \otimes Ia_2)) \multimap \Box At$	=
=	$(((P \otimes Ia_1)^{\perp} \otimes \Diamond At) \otimes ((A_1 \otimes A_2) \otimes Ia_2))^{\perp} \otimes \Box At$	=
=	$\left(\left(((P^{\perp} \otimes Ia_{1}^{\perp})^{\perp})^{\perp} \otimes \Diamond At\right) \otimes \left((A_{1}^{\perp} \otimes A_{2}^{\perp})^{\perp} \otimes Ia_{2}\right)\right)^{\perp} \otimes \Box At$	=
	$(\overline{((P^{\perp} \otimes Ia_{1}^{\perp})^{\perp} \otimes (\Diamond At)^{\perp})^{\perp}} \otimes \overline{((((A_{1}^{\perp} \otimes A_{2}^{\perp})^{\perp})^{\perp} \otimes Ia_{2}^{\perp}))^{\perp}})^{\perp} \otimes \Box At$	=
=	$\overline{((((P^{\perp} \otimes Ia_{1}^{\perp})^{\perp} \otimes (\Diamond At)^{\perp})^{\perp})^{\perp} \otimes ((A_{1}^{\perp} \otimes A_{2}^{\perp}) \otimes Ia_{2}^{\perp})^{\perp})^{\perp} \otimes} \Box At$	=
	$\overline{(((((P^{\perp} \otimes Ia_{1}^{\perp})^{\perp} \otimes (\Diamond At)^{\perp})^{\perp})^{\perp} \otimes (((A_{1}^{\perp} \otimes A_{2}^{\perp}) \otimes Ia_{2}^{\perp})^{\perp})^{\perp})^{\perp}) \otimes ((\Box At)^{\perp})^{\perp}} \otimes (\Box At)^{\perp})^{\perp}$	=
	$((((P^{\perp} \otimes Ia_{1}^{\perp})^{\perp} \otimes (\overline{\Diamond}At)^{\perp}) \otimes ((A_{1}^{\perp} \overline{\otimes} A_{2}^{\perp}) \otimes Ia_{2}^{\perp})^{\perp}) \otimes (\Box At)^{\perp})^{\perp}$	=
=	$((((P^{\perp} \otimes Ia_{1}^{\perp})^{\perp} \otimes \overline{\Box(At)^{\perp}}) \otimes ((A_{1}^{\perp} \otimes A_{2}^{\perp}) \otimes Ia_{2}^{\perp})^{\perp}) \otimes \overline{\Diamond(At)^{\perp}})^{\perp}$	

Fig. 5. Translation of (4) to De Morganized one

In every step of formula translation, we underline the appropriate part, where a particular law (dm1 - dm8) is applied. At the next steps, we use the involutive property of the linear negation repeatedly which is expressed by dm3 law.

Further, we construct an appropriate proof tree in DSGSC style, where the root of the tree is a "De Morganized" formula and every derivation step is realized by using an appropriate rule applied to obtain new proof instance. Based on equalities from Table 2, we can claim that this proof is equivalent to the proof of the original one depicted in Figure 3.

$$\begin{array}{c} \overbrace{((P^{\perp} \otimes Ia_{1}^{\perp})^{\perp} \otimes \Box(At)^{\perp}) \otimes ((A_{1}^{\perp} \otimes A_{2}^{\perp}) \otimes Ia_{2}^{\perp})^{\perp} \cap I}^{(id)} \\ \overbrace{((I)_{1}^{\perp})}^{(id)} \\ \overbrace{((I)_{1}^{\perp}) + P^{\perp}, Ia_{1}^{\perp}, A_{1}^{\perp}, A_{2}^{\perp}, Ia_{2}^{\perp}, \Gamma_{1}}^{(\Box_{1})} \\ \overbrace{(I)_{1}^{\perp} + P^{\perp}, Ia_{1}^{\perp}, A_{1}^{\perp}, A_{2}^{\perp}, Ia_{2}^{\perp}, \Gamma_{1}}^{(\Box_{1})} \\ \overbrace{(I)_{1}^{\perp} + P^{\perp} \otimes Ia_{1}^{\perp})^{\perp}, \Box(At)^{\perp} + A_{1}^{\perp}, A_{2}^{\perp}, Ia_{2}^{\perp}, \Gamma_{1}}^{(\Box_{1})} \\ \overbrace{(P^{\perp} \otimes Ia_{1}^{\perp})^{\perp} \otimes \Box(At)^{\perp} + A_{1}^{\perp}, A_{2}^{\perp}, Ia_{2}^{\perp}, \Gamma_{1}}^{(\Box_{1})} \\ \overbrace{(P^{\perp} \otimes Ia_{1}^{\perp})^{\perp} \otimes \Box(At)^{\perp} + A_{1}^{\perp}, A_{2}^{\perp}, Ia_{2}^{\perp}, \Gamma_{1}}^{(\Box_{1})} \\ \overbrace{(P^{\perp} \otimes Ia_{1}^{\perp})^{\perp} \otimes \Box(At)^{\perp} + (A_{1}^{\perp} \otimes A_{2}^{\perp}) \otimes Ia_{2}^{\perp})^{\perp} + \Gamma_{1}}^{(\otimes_{1})} \\ \overbrace{(P^{\perp} \otimes Ia_{1}^{\perp})^{\perp} \otimes \Box(At)^{\perp}) \otimes ((A_{1}^{\perp} \otimes A_{2}^{\perp}) \otimes Ia_{2}^{\perp})^{\perp} + \Gamma_{1}}^{(\Box_{1}^{\perp})} \\ \overbrace{(P^{\perp} \otimes Ia_{1}^{\perp})^{\perp} \otimes \Box(At)^{\perp}) \otimes ((A_{1}^{\perp} \otimes A_{2}^{\perp}) \otimes Ia_{2}^{\perp})^{\perp} + \Gamma_{1}}^{(\Box_{1}^{\perp})} \\ \overbrace{(P^{\perp} \otimes Ia_{1}^{\perp})^{\perp} \otimes \Box(At)^{\perp}) \otimes ((A_{1}^{\perp} \otimes A_{2}^{\perp}) \otimes Ia_{2}^{\perp})^{\perp}) \otimes \bigotimes_{1}^{(At)^{\perp} + \Gamma_{2}}^{(At)^{\perp} + \Gamma_{2}} \\ \overbrace{(W^{\perp} \otimes Ia_{1}^{\perp})^{\perp} \otimes \Box(At)^{\perp}) \otimes ((A_{1}^{\perp} \otimes A_{2}^{\perp}) \otimes Ia_{2}^{\perp})^{\perp}) \otimes \bigotimes_{1}^{(At)^{\perp} + \Gamma_{2}}^{(At)^{\perp} + \Gamma_{2}} \\ \overbrace{(W^{\perp} \otimes Ia_{1}^{\perp})^{\perp} \otimes \Box(At)^{\perp}) \otimes ((A_{1}^{\perp} \otimes A_{2}^{\perp}) \otimes Ia_{2}^{\perp})^{\perp}) \otimes \bigotimes_{1}^{(At)^{\perp} + \Gamma_{1}}^{(\Box_{1}^{\perp})} \\ \overbrace{(W^{\perp} \otimes Ia_{1}^{\perp})^{\perp} \otimes \Box(At)^{\perp}) \otimes ((A_{1}^{\perp} \otimes A_{2}^{\perp}) \otimes Ia_{2}^{\perp})^{\perp}) \otimes_{1}^{(At)^{\perp} + \Gamma_{1}}^{(\Box_{1}^{\perp})} \\ \overbrace{(W^{\perp} \otimes Ia_{1}^{\perp})^{\perp} \otimes \Box(At)^{\perp}) \otimes ((A_{1}^{\perp} \otimes A_{2}^{\perp}) \otimes Ia_{2}^{\perp})^{\perp}) \otimes_{1}^{(At)^{\perp} + \Gamma_{1}}^{(\Box_{1}^{\perp})} \\ \overbrace{(W^{\perp} \otimes Ia_{1}^{\perp})^{\perp} \otimes \Box(At)^{\perp}) \otimes_{1}^{(At)^{\perp}} \otimes_{1}^{(At)^{\perp}} \otimes_{1}^{(At)^{\perp}} \\ \overbrace{(W^{\perp} \otimes Ia_{1}^{\perp})^{\perp} \otimes \Box(At)^{\perp}) \otimes_{1}^{(At)^{\perp}} \otimes_{1}^{(At)^{\perp}} \otimes_{1}^{(At)^{\perp}} \\ \overbrace{(W^{\perp} \otimes Ia_{1}^{\perp})^{\perp} \otimes_{1}^{(At)^{\perp}} \otimes_{1}^{(At)^{\perp}} \otimes_{1}^{(At)^{\perp}} \otimes_{1}^{(At)^{\perp}} \\ \overbrace{(W^{\perp} \otimes Ia_{1}^{\perp})^{\perp} \otimes_{1}^{(At)^{\perp}} \otimes_{1}^{(At)^{\perp}} \otimes_{1}^{(At)^{\perp}} \otimes_{1}^{(At)^{\perp}} \\ \overbrace{(W^{\perp} \bigotimes Ia_{1}^{\perp})^{\perp} \otimes_{1}^{(At)^{\perp}} \otimes_{1}^{(At)^{\perp}} \otimes_{1}^{(At)^{\perp}} \otimes_{1}$$

Fig. 6. Proof tree of De Morganized (4) in linear sequent calculus

where

$$\Gamma = \{P, Ia_1, At^{\perp}, A_1, A_2, Ia_2, At^{\perp}\};
\Gamma_1 = \{P, Ia_1, At^{\perp}, A_1, A_2, Ia_2\};
\Gamma_2 = \{At^{\perp}\}.$$

Fig. 7. Contexts used in Figure 6

The formula entailment ($\Diamond At$) expresses the possibility of realizing an attacker's vertical portscan. The formula entailment ($\Box At$) expresses the necessity of capturing harmful communication between the victim and router via attacker that we conceptualize as a specific kind of linear modalities that are the most important part of polarized game plans. These plans can be modelled as a polarized tree in sense of the time-spatial Gentzen's calculus. Then, in linear sequent instances, we can identify clusters of polarities by using the linear negation rule. The proof step expresses individual time incrementation, here expresses the fact that application of the negation rule is causing leaping of appropriate (sub)formula between left and right side of the turnstile depicted in Figure 8. It occurs when a new cluster of the same polarity passed. The actions in a cluster can be performed simultaneously, possibly by more CPUs, depending on the particular computer architecture.

$$\frac{\overline{\vdash C, \Lambda_1} \stackrel{(\ensuremath{(\Phi)})}{\vdash D, \Lambda_2} \stackrel{(\ensuremath{(\Phi)})}{(-, B\vdash, \{\{{\rm C}\}, \{{\rm D}\}\})}}{\underset{\overline{\vdash A, \Lambda}}{\underline{B} \vdash (+, \vdash {\rm A}, \{{\rm B}\})}}$$

Fig. 8. Clustered proof tree of De Morganized formula (4)

where

$$\begin{array}{rcl} A &=& ((((P^{\perp} \otimes Ia_{1}^{\perp})^{\perp} \otimes \Box(At)^{\perp}) \otimes ((A_{1}^{\perp} \otimes A_{2}^{\perp}) \otimes (Ia_{2})^{\perp})^{\perp}) \otimes \Diamond(At)^{\perp})^{\perp}; \\ B &=& (((P^{\perp} \otimes Ia_{1}^{\perp})^{\perp} \otimes \Box(At)^{\perp}) \otimes ((A_{1}^{\perp} \otimes A_{2}^{\perp}) \otimes (Ia_{2})^{\perp})^{\perp}) \otimes \Diamond(At)^{\perp}; \\ C &=& \Diamond At, P^{\perp}, Ia_{1}^{\perp}, A_{1}^{\perp}, A_{2}^{\perp}, (Ia_{2})^{\perp} and \\ D &=& \Box At. \end{array}$$

Fig. 9. Formulae substitutions used in Figure 8

Every proof step in the clustered proof tree (Fig. 8) corresponds to applying an appropriate rule of the time-spatial Gentzen's calculus, where any logical information about original subformulae in Figure 9 is substituted by appropriate locative addresses, i.e. loci in the design shown in Figure 10.

$$\frac{\overline{\vdash \xi_{11}, \Lambda_{11}} \stackrel{(\texttt{M})}{\vdash \xi_{12}, \Lambda_{12}}}{\frac{\xi_1 \vdash \Lambda_1}{\vdash \xi, \Lambda}} \stackrel{(\texttt{M})}{(-,\xi_1 \vdash, \{\{1\}, \{2\}\})}$$

Fig. 10. Polarized proof tree of De Morganized formula (4) in time-spatial sequent calculus

where:

$$\Delta = \xi$$
$$\Delta_1 = \xi_1$$
$$\Delta_{11} = \xi_{11}$$
$$\Delta_{12} = \xi_{12}$$

Finally, we obtain the design in Figure 10 for expressing the locative structure of the network intrusion. It consists of two time lines of comparable loci with respect to ordering relation \sqsubseteq . The first, left one $\xi \sqsubseteq \xi_1 \sqsubseteq \xi_{11}$ represents the sense (genius of loci) of the possibility of the vertical portscan intrusion and the second one $\xi \sqsubseteq \xi_1 \sqsubseteq \xi_{12}$ that represents the sense of necessity of the ARP Spoofing network attack. From the spatial point of view the loci ξ_{11} and ξ_{12} are incomparable and pairwise disjoint, i.e. $\xi_{11} \nvDash \xi_{12}$. We can also interpret this design as the polarized game, where linear negation depicted in the middle of Figure 1 is conductive to move alternation between the proponent and opponent within the scope of the Böhm tree depicted in the design (Fig. 10).

ξ				
	ξ1			
		ξ11	ξ_{12}	
		Vertical portscan	ARP spoof	

Fig. 11. Computer memory

This approach helps network administrators understand how particular network intrusion on the computer architecture (where IDS is implemented) through resources of logical system are manipulated:

- by alternation clusters as the time incrementation that can be treated sequentially (one computer processor) or simultaneously (more computer processors) and
- by loci that are placed exactly in the locative structure as computer memory addresses. The main locus ξ is the memory address where the whole network intrusion activity was detected and subloci ξ_{11} , ξ_{12} where ξ_{11} is the memory address of the vertical portscan activity (optional part of network intrusion) and ξ_{12} is the memory address of the ARP spoof attack.

4. Conclusions

In this contribution we demonstrate how real network intrusion can be described formally in terms of a modal resource-oriented logical system where resources were introduced in logical time and space as a polarized game whose moves are initiated by linear negation rules. We have formulated the semantics of this system in Kripke's approach.

In the future we would like to extend our approach by applying a new resource oriented logical level related to a formal resource oriented rational belief, desire and intention of description of the rational agent obtaining knowledge about network intrusion.

Acknowledgements

This work was supported by the Faculty of Electrical Engineering and Informatics, Technical University of Košice under the contract No. FEI-2015-18: Coalgebraic Models of Component Systems.

References

- Vokorokos L., Baláž A., Adám N., Secure web server system resources utilization, Acta Polytechnica Hungarica 2015, 12, 2, 5-19. Available at: https://uni-obuda.hu/journal/Vokorokos_ Balaz_Adam_58.pdf
- [2] Vokorokos L., Baláž A., Madoš B., Application security through sandbox virtualization, Acta Polytechnica Hungarica 2015, 12, 1, 83-101. Available at: https://uni-obuda.hu/journal/ Vokorokos_Balaz_Mados_57.pdf
- [3] Ennert M., Chovancová E., Dudláková Z., Testing of IDS model using several intrusion detection tools, Journal of Applied Mathematics and Computational Mechanics 2015, 14, 1, 55-62. Available at: http://dx.doi.org/10.17512/jamcm.2015.1.05
- [4] Mihályi D., Novitzká V., Towards to the knowledge in coalgebraic model IDS, Computing and Informatics 2014, 33, 1, 61-78.
- [5] Perháč J., Mihályi D., Intrusion detection system behavior as resource-oriented formula, Acta Electrotechnica et Informatica 2015, 15, 3, 9-13, DOI: 10.15546/aeei-2015-0022. Available at: http://www.aei.tuke.sk/papers/2015/3/02_Perha%C4%8D.pdf
- [6] Perháč J., Mihályi D., Coalgebraic modeling of IDS behavior, IEEE 13th International Scientific Conference on Informatics, November 18-20, 2015, Poprad, Slovakia, Danvers: IEEE, 2015, 201-205, DOI: 10.1109/Informatics.2015.7377833
- [7] Mihályi D., Novitzká V., Ľaľová M., Intrusion detection system episteme, Central European Journal of Computer Science 2012, 2, 3, 214-220.
- [8] Girard J.-Y., The Blind Spot. Lectures on Proof-theory, Institut de Mathématiques de Luminy, Marseille, France, 2011, ISBN 978-3-03719088-3.
- [9] Novitzká V., Mihályi D., Slodičák V., Linear logical reasoning on programming. Acta Electrotechnica et Informatica 2006, 6, 3, 34-39. Available at: http://www.aei.tuke.sk/papers/ 2006/3/Novitzka.pdf
- [10] Steingartner W., Poláková A., Prazňák P., Novitzká V., Linear logic in computer science. Journal of Applied Mathematics and Computational Mechanics 2015, 14(1), 91-100. Available at: http://dx.doi.org/10.17512/jamcm.2015.1.09
- [11] Girard J.-Y., Locus solum: From the rules of logic to the logic of rules, Mathematical Structures in Computer Science 2001, 11, 3, 301-506.
- [12] Kurz A., Coalgebras and Modal Logic. Lecture notes, CWI, Amsterdam 2001.

- [13] Mihályi D., Novitzká V., What about linear logic in computer science? Acta Polytechnica Hungarica 2013, 10, 4, 147-160. Available at: http://www.uni-obuda.hu/journal/Mihalyi_ Novitzka_42.pdf
- [14] Novitzká V., Slodičák V., On applying stochastic problems in higher-order theories, Acta Electrotechnica et Informatica 2007, 7, 3.